

SWIVEL

Load Capacity: 300 to 1,800 lbs.

Quality Features

• HOT FORGED SWIVEL RACEWAY.

SAE-1050 hot forged steel assembly with acutely formed and matched raceways that contain a full complement of 3/8" diameter polished alloy steel ball bearings. Secondary raceway uses tapered roller bearing for added endurance.

ADJUSTABLE KING PIN.

Special 3/4" diameter integral forged king pin bolt and nut is fully adjustable whenever necessary.

• LUBRICATION FITTINGS.

Easily accessible pressure fitting is added to main and secondary ball race, and to wheel bearings through either a fitting in the head of axle.

• REINFORCED WELDED FORK LEGS.

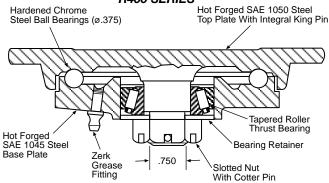
Side forks are extra-wide, offset, and continuously welded for added strength.



- Wheel Thread Guard
- Grease Seals for Swivel Raceways
- High-Temperature Wheels
- Conductive or Static-Dissipative Wheels

SWIVEL BEARING RACEWAY R400 SERIES

RIGID



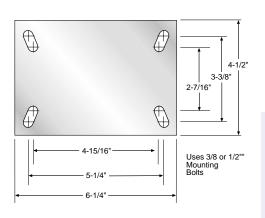
Wheel Selection

PHENOLIC CAST IRON ADVANCED ELASTOMER

Acorn Industrial Products Co | 520 Hertzog Boulevard | King of Prussia, PA 19406 | Phone 800-523-5474 | Fax 800-782-6780 | E-Mail acorn@acornindprod.com

TOP PLATE

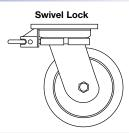
BRAKES





Wheel Brake

This wheel brake is an inexpensive, yet effective way to render all types of equipment safe while being stored, loaded or unloaded. Operation is simple and straightforward. Pressing down firmly on either end of the brake pedal actuates a camming mechanism which locks the wheel against rotation. Returning the pedal to "neutral" (horizontal to floor-line) unlocks the brake and enables the caster to "free-wheel" once again.



Swivel Lock

This plunger-type swivel lock, with cast malleable iron body can be welded to any of the light-duty casters.

Diameter	Tread Width	Load Capacity	Wheel Material	Bearing	Swivel Part Number	Rigid Part Number	Approx. Weight	Overall Height	Swivel Radius
		LBS					LBS		
31/4	2	700	CAST IRON	ROLLER	SC-432-CI	RC-432-CI	6-4/5 5-3/10	5-1/4	3-3/16
			PHENOLIC	ROLLER	SC-432-PR	RC-432-PR			
4	2	300	MOLD-ON RUBBER	ROLLER	SC-442-RS	RC-442-RS	6-9/10		3-9/16
				PRECISION BALL	SC-442-PXAE	RC-442-PXAE	7-1/10 5-5/8		
		580	ADVANCED ELASTOMER	ROLLER	SC-442-TAE	RC-442-TAE			
			POLYURETHANE / CAST IRON HUB	ROLLER	SC-442-PS	RC-442-PS		5-5/8	
			SOFT POLY / CAST IRON HUB	ROLLER	SC-442-PS8	RC-442-PS8		0 0,0	
		800	PHENOLIC	ROLLER	SC-442-PR	RC-442-PR			
		1100	CAST IRON	ROLLER	SC-442-CI	RC-442-CI	8-7/10	-	
5	2	350	MOLD-ON RUBBER	ROLLER	SC-452-RS	RC-452-RS	8-3/5		4-1/4
		330		PRECISION BALL	SC-452-PXAE	RC-452-PXAE	8-1/2 6-9/10 10-1/10	6-1/2	
		700	ADVANCED ELASTOMER	ROLLER	SC-452-TAE	RC-452-TAE			
			POLYURETHANE / CAST IRON HUB	ROLLER	SC-452-PS	RC-452-PS			
			SOFT POLY / CAST IRON HUB	ROLLER	SC-452-PS8	SRC-452-PS8			
		1000	PHENOLIC	ROLLER	SC-452-PR	RC-452-PR			
		1300	CAST IRON	ROLLER	SC-452-CI	RC-452-CI			
6	2	410		ROLLER	SC-462-RS	RC-462-RS	11-2/5	7-1/2	5
			MOLD-ON RUBBER	ROLLER	SC-463-RS	RC-463-RS		8-1/2	5-1/8
		1200	PHENOLIC	ROLLER	SC-462-PR	RC-462-PR	8-1/2	7-1/2	5
				ROLLER	SC-463-PR	RC-463-PR	9-2/5	8-1/2	5-1/8
		1500	ADVANCED ELASTOMER	PRECISION BALL	SC-462-PXAE	RC-462-PXAE	11-2/5	7-1/2	5
				PRECISION BALL	SC-463-PXAE	RC-463-PXAE	12-3/10	8-1/2	5-1/8
				ROLLER	SC-462-TAE	RC-462-TAE	11-2/5	7-1/2	5
				ROLLER	SC-463-TAE	RC-463-TAE	12-3/10	8-1/2	5-1/8
			POLYURETHANE / CAST IRON HUB	ROLLER	SC-462-PS	RC-462-PS	11-2/5	7-1/2	5
				ROLLER	SC-463-PS	RC-463-PS	12-3/10	8-1/2	5-1/8
			SOFT POLY / CAST IRON HUB	ROLLER	SC-462-PS8	RC-462-PS8	11-2/5	7-1/2	5
				ROLLER	SC-463-PS8	RC-463-PS8	12-3/10	8-1/2	5-1/8
		1600	CAST IRON	ROLLER	SC-462-CI	RC-462-CI	12-3/5	7-1/2	5
			CACA INCIN	ROLLER	SC-463-CI	RC-463-CI	13-1/2	8-1/2	5-1/8
8	2	500	MOLD-ON RUBBER	ROLLER	SC-482-RS	RC-482-RS	14		6-1/8
		1400	PHENOLIC	ROLLER	SC-482-PR	RC-482-PR	10-3/5	9-1/2	
		1600	ADVANCED ELASTOMER	PRECISION BALL	SC-482-PXAE	RC-482-PXAE	14		
				ROLLER	SC-482-TAE	RC-482-TAE			
			POLYURETHANE / CAST IRON HUB	ROLLER	SC-482-PS	RC-482-PS			
			SOFT POLY / CAST IRON HUB	ROLLER	SC-482-PS8	RC-482-PS8			
		1800	CAST IRON	ROLLER	SC-482-CI	RC-482-CI	16-3/10		
10	2	650	MOLD-ON RUBBER	ROLLER	SC-4102-RS	RC-4102-RS	19	11-1/2	7-3/4
		1700	POLYURETHANE / CAST IRON HUB	ROLLER	SC-4102-PS	RC-4102-PS			
			SOFT POLY / CAST IRON HUB	ROLLER	SC-4102-PS8	RC-4102-PS8			